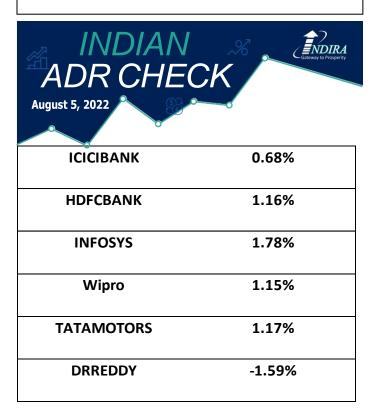




The equity market corrected for the first time in the last seven consecutive sessions on August 4, as traders maintained a cautious stance ahead of the interest rate decision by the Monetary Policy Committee of the RBI. Geopolitical tensions between China and Taiwan also dented sentiment.

Overall, the market was volatile and rangebound for yet another trading session. The BSE Sensex declined 52 points to 58,299, while the Nifty50 fell 6 points to 17,382 and formed a bearish candle on the daily charts.



STOCKS TO WATCH TODAY

- KEI
- RCF
- Lauruslabs
- Cipla
- Havells

STOCKS IN NEWS

Gujarat State Petronet:

The company reported a 11% year-on-year growth in consolidated profit at Rs 648.16 crore for the quarter ended June 2022, dented by higher input cost. Revenue grew by 63% YoY to Rs 5,670 crore for the FY23 quarter.

BEML:

The company has an orderbook of Rs 9,100 crore as of June 2022 including order booking of Rs 571 crore during the quarter ended June 2022. The company posted consolidated loss at Rs 82.36 crore for the quarter ended June 2022, against loss of Rs 94 crore in same period last year, but revenue grew by 43% YoY to Rs 669.2 crore in Q1FY23.

Adani Ports:

AD Ports Group has signed a Memorandum of Understanding (MoU) with Adani Ports and SEZ, for strategic joint investments in end-to-end logistics infrastructure and solutions, which include rail, maritime services, port operations, digital services, an industrial zone and the establishment of maritime academies in Tanzania.

Adani Enterprises:

Subsidiary Adani Road Transport (ARTL) has entered into a definitive agreement to acquire Gujarat Road and Infrastructure Company (GRICL) and Swarna Tollway (STPL), for Rs 3,110 crore. ARTL will acquire 56.8% in GRICL and 100% stake in STPL from Macquarie Asia Infrastructure Fund, subject to regulatory approval. The transaction is expected to close in September 2022.

FOREIGN BROKRAGES REPORT



Brokerage name	RATING	WEIGHTAGE	INDUSTRY	Stocks NSE code	Target	CMP	Target %
GS	upgrade	BUY	E-Retail/	ZOMATO	100	46	117%
CLSA	upgrade	OUTPERFORM	Diversified FMCG	ITC	330	307	7%
MORGAN STANLEY	upgrade	OVERWEIGHT	Diversified FMCG	ITC	330	307	7%
CLSA	upgrade	SELL	Tractors	ESCORTS	1612	1723	-6%
MORGAN STANLEY	upgrade	OVERWEIGHT	E-Retail/	ZOMATO	80	46	74%

STOCKS UNDER F&O BAN ON NSE

ESCORTS

EARNINGS REVIEWS



Bajfinance QOQ (Q1FY22) CONSOLIDATED

- 1. Sales up by 8% at 8979 cr V/S 8347 on QoQ basis.
- 2. Quarter Sales is increasing from last 5 gtr
- 3. Operating Profit up by 7% at 4369 cr V/S 4072 cr on QoQ basis.
- 4. Profit up by 7.30% at 2596 cr V/S 2420 cr on OoO basis.



KOTAKBANK QOQ (Q1FY22) CONSOLIDATED

- 1. Sales down by -8.50% at 71228 cr V/S 77857 on QoQ basis.
- 2. Operating Profit down by -43.40% at 4794 cr V/S 8472 cr on QoQ basis.

- 3. Profit down by -353.60% at -4987.01 cr V/S -1099.32 cr on QoQ basis.
- 4. PAT margin at -7.00% V/S -1.41% on QoQ basis



UBL QO	Q (Q1FY	22				
WHIRLPOOL	1,795.50	0.24%	5,70,850	-1.45%	1,72,332	78.00%
POWERGRID	221.85	0.45%	4,56,43,500	-7.19%	66,86,334	70.94%

- 1. Sales up by 43% at 2439 cr V/S 1709 on QoQ basis.
- 2. Quarter Sales is increasing from last 5 qtr
- 3. Operating Profit up by 0.70% at 277 cr V/S 275 cr on QoQ basis.
- 4. PAT margin at 7% V/S 10% on QoQ basis
- 5. Profit down by -0.80% at 163 cr V/S 164 cr on QoQ basis.

STOCKS WITH A HIGH DELIVERY PERCENTAGE



A HIGH DELIVERY PERCENTAGE SUGGESTS THAT INVESTORS ARE SHOWING INTEREST IN THESE STOCKS.

Symbol	Future Price	Future Price %	Oi Future	Oi Future %	Delivery	Delivery %
POWERGRID	218.95	-1.31%	4,40,55,900	-3.48%	56,74,945	73.91%
SBILIFE	1,281.15	-0.61%	68,00,250	-1.54%	6,80,948	66.09%
ICICIGI	1,206.30	-2.13%	35,62,775	9.62%	6,95,583	65.51%
HINDUNILVR	2,636.85	-0.04%	1,03,03,500	0.81%	7,81,700	64,47%
HDFCBANK	1,434.65	-0.20%	6,10,73,100	0.65%	39,49,336	64.21%
ICICIBANK	817.55	-0.66%	6,42,75,750	-1.03%	69,66,486	61,46%
ITC	310.15	0.27%	8,12,09,600	-3.36%	1,00,31,505	61.45%
ABB	2,681.15	-0.18%	8,23,000	-0.42%	1,89,849	61.31%
HDFC	2,366.05	-0.34%	2,15,85,000	-0.59%	11,17,899	61.23%
BHARTIARTL	696.05	-0.02%	5.34 97.350	0.03%	39.82.524	60.68%

STOCKS SAW LONG BUILD-UP

Symbol	Future Price	Future Price %	Oi Future	Oi Future %
ALKEM	3,115.65	0.97%	4,51,200	31.16%
LUPIN	661.4	5.13%	1,07,17,650	13.35%
IPCALAB	1,025.25	4.78%	8,67,100	12.76%
APOLLOTYRE	233	1,72%	1,29,92,000	12.72%
DALBHARAT	1,569.50	0.93%	13,00,500	10.40%
IOC	69.05	0.07%	8,17,92,750	8.15%
NMDC	107.35	1.0496	9,18,53,650	7.48%
PIIND	3,157.85	3.83%	18,53,750	7.15%
COLPAL	1,596.10	0.69%	29,28,800	6.46%
BRITANNIA	3,786.20	0.21%	18,32,400	6.40%

STOCKS SAW LONG UNWINDING

Symbol	Future Price	Future Price %	Oi Future	Oi Future %
BATAINDIA	1,919.00	-0.72%	21,05,125	-8.78%
GSPL	237.85	-0.75%	31,62,500	-6.37%
NTPC	152.05	-3.21%	6,23,06,700	-6.17%
CUB	159.75	-1.57%	52,55,000	-6.16%
JUBLFOOD	571.3	-0.74%	1,08,38,750	-6.10%
WHIRLPOOL	1,791.30	-0.23%	5,37,250	-5.89%
GRANULES	311.2	-1.50%	1,40,94,000	-5.32%
FEDERALBNK	108.35	-0.91%	8,63,10,000	-5.26%
INDIACEM	189.65	-0.99%	1,00,54,300	-5.07%
BANKNIFTY	37,771.50	-0.68%	26,18,150	-4.05%

3 INDIRA SECURITIES PVT. LTD. August 22

STOCKS SAW SHORT BUILDUP

Symbol	Future Price	Future Price %	Oi Future	Oi Future %
GUJGASLTD	434.45	-6.08%	58,05,000	70.55%
TATACONSUM	792.95	-2.92%	88,49,700	16.53%
INDUSTOWER	202.45	-1.89%	1,99,08,000	12.29%
NAM-INDIA	299.65	-0.12%	27,31,200	11.28%
ICICIGI	1,206.30	-2.13%	35,62,775	9.62%
CROMPTON	386.6	-1.49%	29,34,000	9.52%
GAIL	140.35	-0.14%	3,18,54,200	6.55%
LICHSGFIN	372.35	-3,16%	1,52,18,000	5,87%
PEL	1,735.50	-1.43%	44,29,425	5.80%
BALKRISIND	2,321.40	-3.23%	14,76,300	5.28%

STOCKS SAW SHORT COVERING

Symbol	Future Price	Future Price %	Oi Future	Oi Future %
INDIGO	1,992.60	0.63%	24,62,100	-12.73%
BOSCHLTD	17,608.45	1.32%	1,73,150	-12.53%
AUBANK	637.45	4.66%	64,60,000	-12.42%
FSL	105.65	2.03%	2,00,51,200	-7.46%
PERSISTENT	3,780.65	1.34%	5,62,050	-7.23%
NAVINFLUOR	4,338.10	1.36%	5,66,550	-6.39%
DRREDDY	4,168.05	1.52%	25,91,625	-5.71%
BIOCON	315.6	1.87%	1,74,36,300	-4.94%
HONAUT	41,134.70	2,19%	15,585	-4.85%
WIPRO	436.45	0.70%	3,99,31,000	-4.59%



BSE Code	Company	Industry	Мсар	Score
500114	TITAN	Diamond Cutting	214355.97	62
500520	M&M	Automobiles	155859.05	84
543384	NYKAA	Miscellaneous	68227.65	37
543396	PAYTM	Miscellaneous	52179.35	44
539523	ALKEM	Pharmaceuticals	37129.72	63
532522	PETRONET	Miscellaneous	32857.5	71
526371	NMDC	Mining	31049.77	61
535755	ABFRL	Textiles - Products	26188.16	43
543498	MSUMI	Auto Ancillaries	24473.99	23
532843	FORTIS	Healthcare	19976.19	55

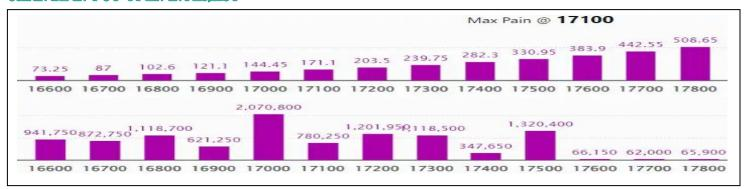



OPTION DATA

CHANGE IN CALL OPEN INTREST



CHANGE IN PUT OPEN INTEREST





CASH MARKET	RS CRORE
FII CASH	1474
DII CASH	-46
FII's IN DERIVATIVES	RS CRORE
INDEX FUTURES	-830
INDEX OPTIONS	1129
STOCK FUTURES	702
STOCK OPTIONS	164

TODAY'S CORPORATE ACTIONS

- Ex-Date Final Dividend : Dr. Lal PathLabs Ltd
- Ex-Date Stock Split/Bonus Issue:
- Record Date Right: Andhra Paper Ltd, CRISIL LTD.



Indices	04-08-2022	03-08-2022	02-08-2022	01-08-2022	29-07-2022
Dow Jones Industrial Average	strong	strong	strong	strong	strong
NASDAQ	strong	strong	strong	weak	moderate
DAX	strong	strong	moderate	weak	strong
CAC	strong	strong	strong	strong	strong
FTSE 100	strong	strong	strong	strong	strong
Nikkei 225	strong	strong	strong	strong	strong
Shanghai Composite	moderate	strong	strong	moderate	weak
Hang Seng	weak	moderate	strong	strong	weak

Indian Indices	03-08-2022	02-08-2022	01-08-2022	29-07-2022	28-07-2022
Nifty 50	strong	strong	strong	strong	strong
Nifty Bank	strong	strong	strong	strong	strong
Nifty Midcap 50	strong	strong	strong	moderate	strong
Nifty Midcap 100	strong	strong	strong	moderate	strong
Nifty Metal	strong	strong	strong	strong	strong
Nifty MNC	strong	strong	strong	moderate	strong
Nifty Media	strong	strong	strong	strong	strong
Nifty Pharma	strong	strong	strong	weak	moderate
Nifty PSU Bank	strong	strong	strong	strong	strong
Nifty IT	strong	strong	moderate	moderate	strong
Nifty Infra	strong	strong	strong	strong	strong
Nifty Energy	strong	strong	moderate	moderate	moderate
Nifty FMCG	strong	strong	strong	strong	very strong
Nifty Financial Services	strong	strong	strong	strong	strong
Nifty Realty	strong	strong	strong	strong	strong
Nifty Auto	strong	moderate	moderate	moderate	strong
Nifty Commodity	strong	strong	strong	strong	strong
Nifty PSE	strong	strong	strong	strong	strong
Nifty Service Sector	strong	strong	strong	strong	strong

6 INDIRA SECURITIES PVT. LTD. August 22

INDICES TREND



NCDEX	03-08-2022	02-08-2022	01-08-2022	29-07-2022	28-07-2022
TMC	moderate	moderate	moderate	moderate	weak
CHANA	moderate	moderate	moderate	moderate	moderate
CASTOR	moderate	moderate	moderate	moderate	weak
GUARSEED	weak	weak	moderate	moderate	weak
SYBEANIDR	weak	weak	weak	weak	weak
DHANIYA	strong	moderate	moderate	moderate	weak
RMSEED	strong	strong	strong	strong	strong
COCUDAKL	strong	strong	strong	strong	strong
JEERA	strong	strong	strong	strong	strong
SYOREF	weak	weak	weak	weak	weak

MCX	03-08-2022	02-08-2022	01-08-2022	29-07-2022	28-07-2022
GOLD	strong	strong	moderate	weak	weak
SILVER	strong	strong	weak	weak	weak
CRUDE	strong	moderate	moderate	weak	moderate
NATURALGAS	weak	weak	strong	very strong	strong
LEAD	moderate	strong	moderate	strong	strong
СРО	strong	strong	strong	strong	strong
ZINC	strong	strong	strong	strong	moderate
COPPER	strong	strong	strong	weak	weak
MENTHAOIL	weak	weak	moderate	weak	weak
COTTON	moderate	strong	strong	strong	strong
ALUMINIUM	strong	strong	moderate	weak	weak
NICKEL	weak	weak	weak	weak	weak

Currency	03-08-2022	02-08-2022	01-08-2022	29-07-2022	28-07-2022
USDINR	moderate	strong	strong	strong	strong
EURINR	moderate	weak	weak	weak	strong
GBPINR	strong	strong	strong	moderate	strong
JPYINR	strong	strong	moderate	moderate	moderate

7 INDIRA SECURITIES PVT. LTD. August 22

Disclaimer: This report is for private circulation within the Indira Group. This report is stictly confidential and for infromation of the selected recipient only and may not be atered in any way, transmitted to, copied or distributed, in part or in whole, to any other person or to the media or reporduced in any form. This report should not be construed as on offer or solicitation to buy or sell any securities or any interest in securities. It does not consultute a personal recommendation or take into account the particular investement objectives, financial situations, or any such fector. The information, opinions estinates and foresasts conteined here have been obtained from, or are based upon, sources we believe to be reliable, but no representation of warranty, express or implied, is made by us to their accuracy or completeness. Opinions expressed are our current opinions as of the date appearing on this material only and are subject to change without notice.